



Parents' Meeting Introduction to Read Write Inc.

### Welcome!





### What is phonics?

Sounds


Graphemes

Phoneme- Single sound

Digraph – 2 letters, one sound

Trigraph – 3 letters, one sound

Special friends – phonemes represented by more than one letter











# English alphabetic code

- 44 sounds
- 26 letters
- Over 150+ graphemes (letter combinations)

One of the most complex alphabetic codes in the world.



#### Read Write Inc. Phonics

- Children learning to read in YR– Y2
- We aim for most of our year 2 children to complete the RWI program by the end of the Spring term. However, some will continue to join phonics groups throughout year 2.
- Your child is assessed every 6 weeks and joins a colour group to match their ability.

Read Write Inc. colou	, brogression
Red	Ditties
Green	Purple
Pink	
Orange	
Yellow	
Blue	
Grey	
Off book	

# Read Write Inc. Phonics daily lessons





Speed sounds lesson

Green words reading and spelling



Book bag books





# Which books will children bring home in Reception?











ţip	pig.
șiț	iţ



# Typical lesson overview

- 1. Teach the sound
- 2. Review the taught sounds
- 3. Read green words
- 4. Read alien words
- 5. Spell green words
- 6. Story book lesson (red words)



# **Speed Sounds Set 1 and Set 2**

**Consonant sounds – stretchy** 



Consonant sounds - bouncy



**Vowel sounds – bouncy** 

**Vowel sounds – stretchy** 



**Vowel sounds – stretchy** 

00	00	ar	or	air	ir	ou	ou
							J




# Pure Sounds (ruthmiskin.com)

# Sound pronunciation guide





# Name the pictures






# **Teaching letter formation**


#### Handwriting phrases for helping your child to form letters

This works best if your child practises for a short time every day.

- 1. Show the picture side and air-write as you say the phrase.
- 2. Ask your child to practise in the air with you.
- 3. Using a sharp pencil and sat at a table, encourage your child to have a go.
- 4. Praise your child for their efforts.
- m Maisie, mountain, mountain
- a round the apple, down the leaf
- S slither down the snake
- d round his bottom, up his tall neck and down to his feet
- t down the tower, across the tower
- i down the body, dot for the head
- n down Nobby, over his net
- p down the plait and over the pirate's face
- g round her face, down her hair and give her a curl



# Sounds + blending = reading



# Fred





#### Fred Talk routine

- 1. Say the word in sounds as Fred e.g. c-a-t.
- 2. Ask your child to repeat. Can they 'jump-in' with the whole word?
- 3. Say the word in sounds followed by the whole word e.g. c-a-t, cat
- 4. Ask your child to repeat





# Fred games and Fred talk throughout the day

Shall we have some I-u-n-ch?

What would you like to p-l-ay?

Let's put on your c-oa-t.





# Reading with Fred Talk

m a t

mat



#### What can I do?

- 1. Speak like Fred throughout the day
- 2. Play Fred games
- 3. Use 'Fred Talk, read the word' to read words



#### Online resources available

Ruth Miskin Parents' Page:

http://www.ruthmiskin.com/en/parents/

Ruth Miskin Facebook:

https://www.facebook.com/miskin.education

Free e-books for home reading:

http://www.oxfordowl.co.uk/Reading/



# Teach spelling using Fred Fingers





# What can I do to help with spelling?

- 1. Use pure sounds, not letter names
- 2. Use Fred Talk to read and spell words
- 3. Listen to your child read their Storybook every day
- 4. Read stories to your child every day



# Any other questions





# **Speed Sounds Set 3**

#### **Consonant sounds**

f	l	m	n	r	S	V	Z	sh	th	ng
ff	ll	mm	nn	rr	SS	ve	ZZ	ti		nk
ph	le	mb	kn	wr	se		S	ci		
					С		se			
					ce					

b	С	d		h	j	р	qu	t	W	Х	y	ch
bb	k	dd	99		g	pp		tt	wh			tch
	ck				ge							
	ch				dge							

#### **Vowel sounds**

a	е	i	0	u	ay	ee	igh	ow
	ea				a-e	e-e	i-e	<u>о-е</u>
					ai	y	ie	oa
						ea	i	0
						е	y	

00	00	ar	or	air	ir	ou	oy	ire	ear	ure
û-e			oor	are	ur	ow	oi			
ue			ore		er					
ew			aw							
		'	au							

CA



### **Picture Phrases**







# 'Special Friends', 'Fred Talk', read the word

spray

+ Multisylabic - playground



# What can you do?

- 1. Practise the sounds and phrases
- 2. Practise reading sounds speedily 'review, review, review'
- 3. Use 'Special Friends', 'Fred Talk', read the word' to read words



# Teaching Set 2/3 sounds - in action



# Any questions?





# What happens after RWI?



The 6 domains focus on the comprehension aspect of reading and not the mechanics: decoding, fluency, prosody etc. As such, VIPERS is not a reading scheme but rather a method of ensuring that teachers ask, and students are familiar with, a range of questions. They allow the teacher to track the type of questions asked and the children's responses to these which allows for targeted questioning afterwards.



# RWI spelling – Year 2

The programme also makes learning to spell enjoyable for children. The programme's core activities teach:

- alternative spellings of vowels
- alternative spellings of consonants
- homophones
- •the impact of adding prefixes and suffixes to root words
- how to spell plural nouns
- 'silent' letters
- •unusual letter strings
- word families.



# Any questions?



